PRODUCT DATA SHEET CS v1.2

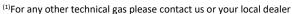
CONDENSATE SEPARATOR CS / CS-SS

DESCRIPTION

CS condensate separators have been developed for high efficient removal of bulk liquids and large impurities from compressed air⁽¹⁾ systems. Inside the housing there is an insert that creates controlled rotation of the air. As a result of centrifugal action liquids (water, oil) and large particles are forced to the housing wall, slowed down and accumulated at the bottom of separator housing as condensate. The turbulent free zone in the lower part of the cyclone housing prevents condensate from being picked up and "carried over" into the airstream. Because of the nature of application, it is essential to install appropriately sized condensate drain on the separator. CS cyclone separators are also available in stainless steel version CS-SS.

APPLICATIONS(2)

- Automotive
- Electronics
- Food & Beverage
- Chemical
- Petrochemical
- Plastics
- Paint
- General industrial application



⁽²⁾CS condensate separator can be used in variety of applications. For applications not listed please contact us or your local dealer.

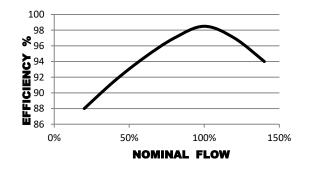
CS CYCLONE SEPARATOR RATING ACCORDING TO ISO8573-1

| Solid particles | water | Oil |
|-----------------|---------|-----|
| - | Class 8 | - |

TECHNICAL SPECIFICATION

| Operating temperature | 1,5 - 120 °C | 35 - 248 °F |
|---------------------------|---------------|-------------|
| Operating pressure | 0 - 16 bar(g) | 0 - 232 psi |
| Efficiency ⁽³⁾ | >98< | 3% |

 $^{^{(3)}}$ Under nominal flow, 20°C, inlet droplet size 10 μ m - 50 μ m



MATERIALS

| (4)(| | | | | | |
|--------------------|-----------------------------------|--|--|--|--|--|
| Outside protection | polyester base) | | | | | |
| Outside protection | Powder paint coated (Epoxy- | | | | | |
| Housing material | Carbon steel (Stainless steel(4)) | | | | | |

⁽⁴⁾Stainless steel version CS-SS is available on request



PRODUCT DATA SHEET CS v1.2

SIZES

| HOUSING ⁽⁵⁾ | PIPE SIZE | FLOW CA | PACITY | DI | MENSION | NS [mm] | VOLUME | WEIGHT | |
|------------------------|-----------|---------------|--------|------|---------|---------|--------|--------|---------------------|
| HOUSING | [DN] | [Nm³/h] [scfm | | Α | в с | | D | [1] | [kg] ⁽⁶⁾ |
| CS 14 | 65 | 840 | 495 | 613 | 153 | 302 | 45 | 8,5 | 21 |
| CS 28 | 80 | 1710 | 1005 | 745 | 182 | 302 | 35 | 11 | 26 |
| CS 62 | 125 | 3720 | 2190 | 1041 | 280 | 390 | 43 | 27 | 58 |
| CS 88 | 150 | 5280 | 3110 | 1298 | 330 | 489 | 50 | 55 | 87 |
| CS 124 | 200 | 7440 | 4380 | 1506 | 436 | 619 | 52 | 91 | 147 |
| CS 238 | 300 | 14280 | 8404 | 1680 | 509 | 805 | 89 | 256 | 314 |

Flow capacity at 7 bar(g), 20°C

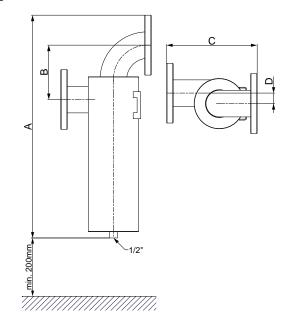
PRESSURE EQUIPMENT DIRECTIVE PED 2016/68/EU (Fluid group 2)

| <u> </u> | |
|---------------|-----------------------|
| CS 14 – CS 08 | Category 1, Module A |
| CS 62 – CS 88 | Category 2, Module H |
| CS 124 | Category 3, Module H |
| CS 238 | Category 4, Module H1 |

PRESSURE EQUIPMENT DIRECTIVE PED 2016/68/EU (Fluid group 1) (7)

| CS014 - CS028 | Category 2, Module H |
|---------------|-----------------------|
| CS062 - CS088 | Category 3, Module H |
| CS124 - CS238 | Category 4, Module H1 |

⁽⁷⁾ Fluid group must be specified in the order, if not standard fluid group 2 is selected.



CORRECTION FACTORS

To calculate the correct capacity of a given separator based on actual operating conditions, multiply the nominal flow capacity by the appropriate correction factor(s).

CORRECTED CAPACITY = NOMINAL FLOW CAPACITY x COP

OPERATING PRESSURE

| [bar] | 2 | 3 | 4 | 5 | 6 | 7 | 8 | 9 | 10 | 11 | 12 | 13 | 14 | 15 | 16 |
|-----------|------|-----|------|------|------|-----|------|------|------|------|------|------|------|------|------|
| [psi] | 29 | 44 | 58 | 72 | 87 | 100 | 115 | 130 | 145 | 160 | 174 | 189 | 203 | 218 | 232 |
| COP | 0,38 | 0,5 | 0,63 | 0,75 | 0,88 | 1 | 1,13 | 1,25 | 1,38 | 1,50 | 1,63 | 1,75 | 1,88 | 2,00 | 2,13 |

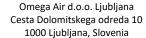
MAINTENANCE

Once per year make a visual check of separator housing and make sure there is no visual damage. At least every six months check if condensate drain is operating properly.

INFORMATION IN THIS DOCUMENT IS SUBJECT TO CHANGE WITHOUT NOTICE



Our quality management system is certified by BUREAU VERITAS in conformity with ISO 9001:2008 Reg. number: 200285



Tel: +386 (01) 200 68 00 Fax: +386 (01) 200 68 50 e-mail: info@omega-air.si www.omega-air.si



 $^{^{(5)}}$ Designation belongs to carbon steel housing. Corresponding name for stainless steel housing is CS-SS.

 $^{^{(6)}}$ Weight corresponds to CS models. CS-SS series models weight may vary.